


Desk Mount

User Guide





Introduction

The Desk Mount (Figure 1) serves as the foundational component essential for commencing the creation of your customized Cockpit setup. With this versatile Desk Mount, you gain the capability to seamlessly incorporate a diverse range of controllers, allowing you to tailor your cockpit to perfectly match your specific flight preferences.

Whether you're inclined towards a setup featuring throttle and side-stick controls, a centrally positioned flight stick with extensions, or a dual-stick arrangement ideal for space simulation games, the Desk Mount empowers you to achieve the ideal cockpit configuration for your needs.

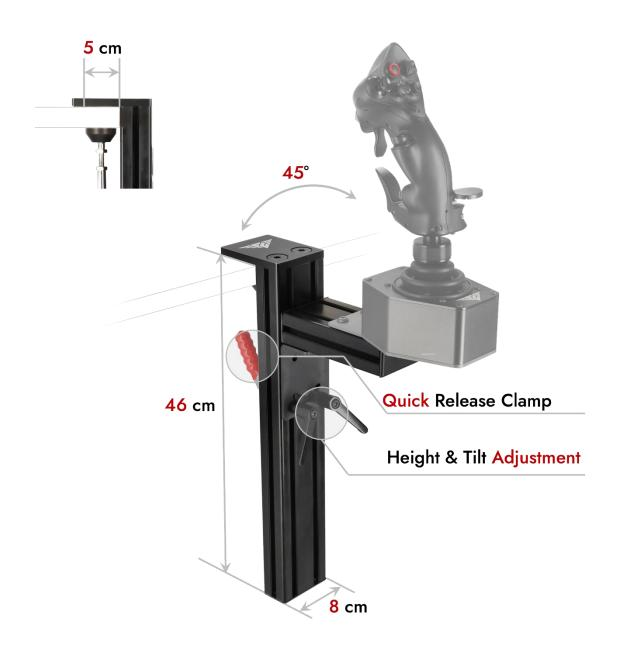
In this user guide, we'll delve deeper into each feature, providing step-by-step instructions to optimize your Desk Mount. Elevate your virtual aviation adventures with our exceptional aviation-grade accessory.



Figure 1. Perspective views of FC Technologies Desk Mount.



Desk Mount - Features



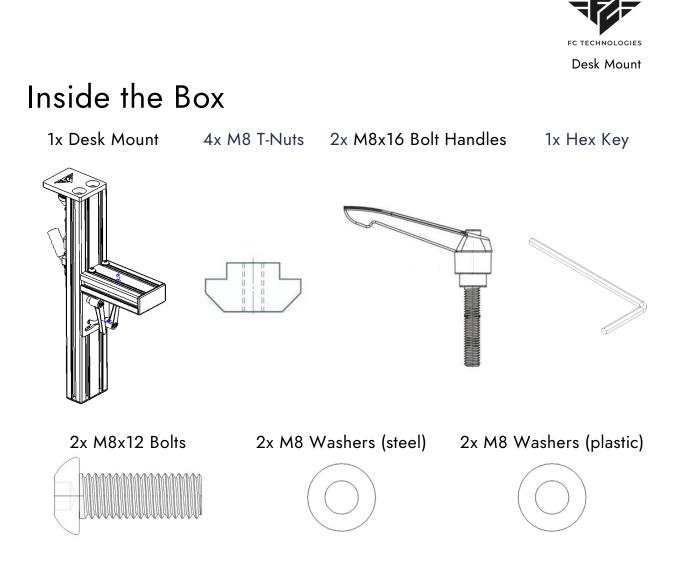


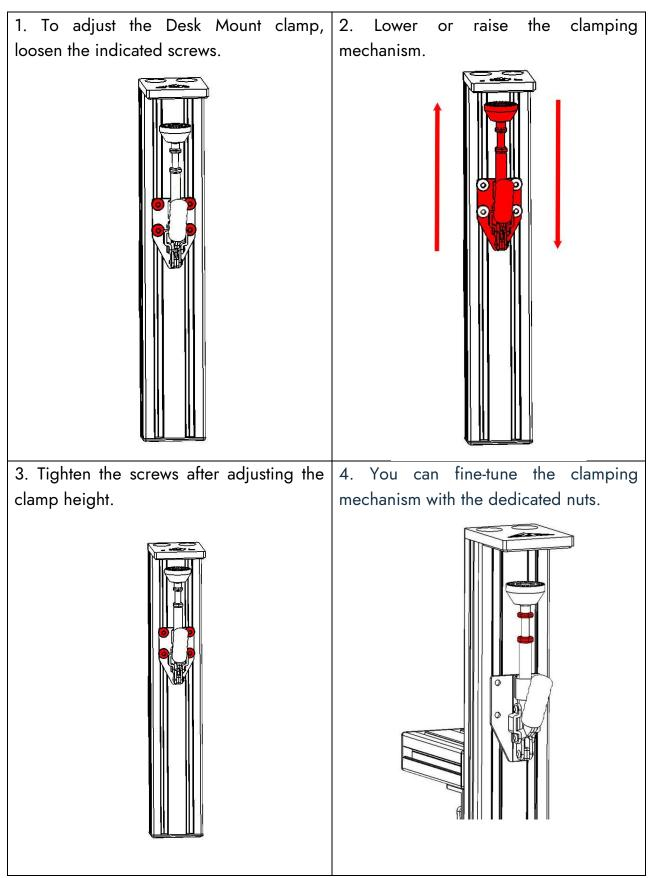
Figure 2. Contents of the Desk Mount product packaging.

Desk Mount – Technical Overview

The FC Technologies Desk Mount boasts high reliability, ensuring lasting performance that stands the test of time. It offers compatibility with all commonly used bases, providing versatility for various setups. With the convenience of on-the-fly damper settings adjustment and a wide tilt adjustment range from 45 degrees to each side, you have precise control over your setup. Rapid installation and adjustment features require no tools, making it a hassle-free experience.

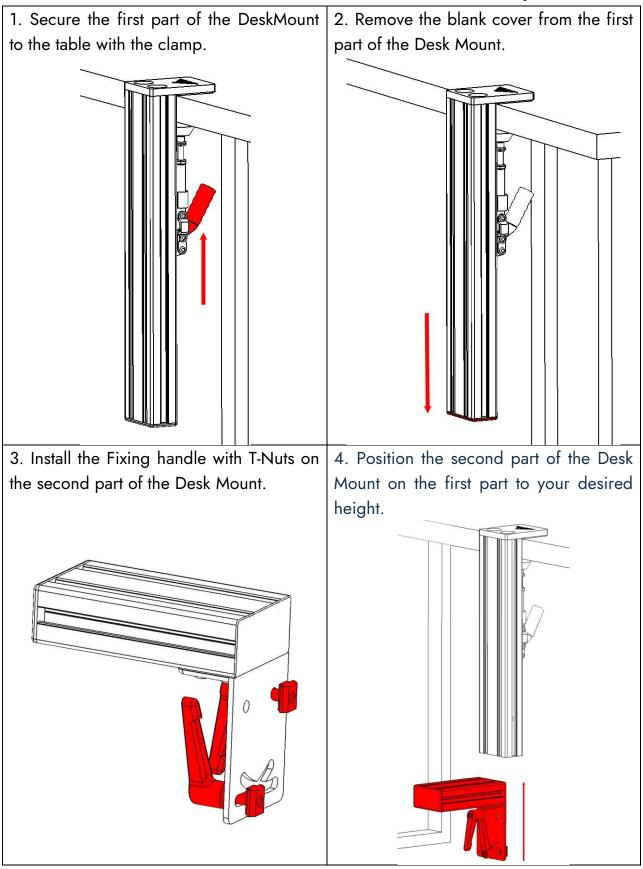


Desk Mount – Adhering to the table thickness





Desk Mount – Base Holder Assembly





Desk Mount – Adjusting the Angle

